

GOVERNMENT OF KARNATAKA

DEPARTMENT OF HEALTH & FAMILY WELFARE

COVID-19

MEDIA BULLETIN

DATE: 22-05-2023

The first case of Corona Virus infection, which has caused a pandemic resulting in catastrophic health implications and human miseries throughout the globe, was detected in state on 08.03.2020. It was a case of international traveler returning to Bengaluru Urban.

A robust surveillance system with elaborate contingency plan is in place for limiting the spread of the disease.

In the fight against COVID-19 pandemic an effective intervention in the form of COVID vaccination has been implemented in Karnataka since January 16th 2021 as per Government of India operational guidelines.

The state is addressing the ongoing challenge of COVID 19 through the 5 pillars of Management i.e., "Test-Track-Treat-Vaccinate and Adherence to COVID Appropriate Behaviour".

| 1 | Today's Discharges | 94 |
|----|--------------------------------------|----------|
| 2 | Total Discharges | 4047584 |
| 3 | Today's Tests Conducted | 1749 |
| 4 | Total Tests Conducted | 70838967 |
| 5 | Today's Positives | 21 |
| 6 | Total Active Cases | 191 |
| 7 | Deaths Reported Today | 0 |
| 8 | Total Covid Deaths | 40313 |
| 9 | Total Positive Cases | 4088130 |
| 10 | Positivity Rate for the day | 1.20% |
| 11 | Weekly Total Positivity Rate# | 0.58% |
| 12 | Case Fatality Rate (CFR) for the day | 0.00 |
| 13 | Weekly Case Fatality Rate# | 0.85% |


From 16-05-2023 to 22-05-2023

| | | СИМИ | LATIVE | | | | | |
|-----------|--------------|-----------------------|------------------|---------------------|-------------------|---------------------|-------------------------|---------------------|
| SI. No | Intl Airport | No of Intl flights | No of passengers | Passenger tested | Result Recived | Positive Reports | Positive (May -2023) | Positive since 2020 |
| 1 | Bengaluru | 35 | 7692 | 157 | 135 | 0 | 11 | 3670 |
| 2 | Managaluru | 4 | 646 | 14 | 0 | 0 | 0 | 678 |

| | Particulars | Cumulative |
|---|--|------------|
| Α | Total Passengers screened at Air ports | 2872254 |
| В | Total Passengers tested at Airports | 86143 |

Date: 22-05-2023







| COVID-19 Vaccination coverage report as on 22.05.2023 (3:30 PM) Source: CoWIN Portal district wise report | | | | | | | |
|---|------------------------|---------------------------------------|--|--|--|--|--|
| | Day 856 (till 3:30 PM) | Cumulative (16.01.2021 to 22.05.2023) | | | | | |
| Achievement of HCW 1st dose | 0 | 766654 | | | | | |
| Achievement of HCW 2nd dose | 0 | 767122 | | | | | |
| Achievement of HCW Precaution Dose | 0 | 545261 | | | | | |
| Achievement of FLW 1st dose | 0 | 946409 | | | | | |
| Achievement of FLW 2nd dose | 0 | 949625 | | | | | |
| Achievement of FLW Precaution Dose | 0 | 610748 | | | | | |
| Achievement of 12-14 years 1st dose | 2 | 2325342 | | | | | |
| Achievement of 12-14 years 2nd dose | 2 | 2150894 | | | | | |
| Achievement of 15-17 years 1st dose | 0 | 2816439 | | | | | |
| Achievement of 15-17 years 2nd dose | 1 | 2719854 | | | | | |
| Achievement of 18-44 years 1st dose | 0 | 29396805 | | | | | |
| Achievement of 18-44 years 2nd dose | 1 | 29576419 | | | | | |
| Achievement of 44-59yrs 1st dose | 0 | 11601260 | | | | | |
| Achievement of 44-59yrs 2nd dose | 0 | 11776644 | | | | | |
| Achievement of above 60 years 1st dose | 0 | 7321569 | | | | | |
| Achievement of above 60 years 2nd dose | 0 | 7450863 | | | | | |
| Achievement of 18+ years Precaution Dose | 2 | 6716695 | | | | | |
| Achievement of 60+ years Precaution Dose | 0 | 3711336 | | | | | |
| Achievement of > 45 years 1st dose | 0 | 18922829 | | | | | |
| Achievement of > 45 years 2nd dose | 0 | 19227507 | | | | | |
| Total 1st dose administered | 2 | 55174478 | | | | | |
| Total 2nd dose administered | 4 | 55391421 | | | | | |
| Total Precaution Doses administered | 2 | 11584040 | | | | | |
| Total Achievement | 8 | 122149939 | | | | | |
| Severe AEFIs | 0 | 2 | | | | | |
| Serious AEFIs | 0 | 23 | | | | | |

LABORATORY DATA

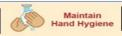
| Test done details -21-05-2023 | | | | | | | | |
|---|---------------------------------|---------------------------|------------|--|--|--|--|--|
| Date | Rapid Antigen Detection Test | RT PCR & Other methods | Total Test | | | | | |
| Today | 634 | 1115 | 1749 | | | | | |
| Cumulative Total (For 2023 till today) | 459379 | 649040 | 1108419 | | | | | |
| Cumulative Total (For 2022) | 3165442 | 9977684 | 13143126 | | | | | |
| Cumulative Total (For year 2021) | 6954678 | 35436679 | 42391357 | | | | | |
| Cumulative Total (for year 2020) | 3726803 | 10469262 | 14196065 | | | | | |
| Cumulative Total (Tilldate) | 14306302 | 56532665 | 70838967 | | | | | |

| | Genome Sequencing COVID -19 Variants identified till date. | | | | | | | | | | |
|------------|--|--------------------------|-------------------|--------------------|-------------------|-----------------|-------------------|-----------------|-------------------|-----------------|-------------------|
| SI. No. | VoC/VoI | March 2021- Dec- 2021 | | Jan-2022- Dec-2022 | | Jan-Mar-2023 | | Apr-23 | | Grand Total | |
| | | VOC reported | % contribution | VOC reported | % contribution | VOC reported | % contribution | VOC reported | % contribution | VOC reported | % contribution |
| 1 | Alpha | 156 | 3.50% | - | - | - | | - | | 156 | 0.78% |
| 2 | Beta | 8 | 0.20% | | - | | | | | 8 | 0.03% |
| 3 | Delta & its Sublineages | 4027 | 90.70% | 599 | 4.02% | | | | | 4626 | 23.09% |
| 4 | Others (ETA/kappa/ pango) | 184 | 4.10% | 961 | 6.45% | 115 | 26.86% | 32 | 11.30% | 1292 | 6.45% |
| 5 | Omicron of Which | 66 | 1.50% | 13319 | 89.50% | 313 | 73.13% | 251 | 88.69% | 13949 | 69.63% |
| 5a | BA 1.1.529 | 62 | 93.90.% | 1809 | 13.58% | 2 | 0.63% | | | 1873 | 13.42% |
| 5b | BA1 | 4 | 6.10% | 132 | 0.99% | | | | | 136 | 0.97% |
| 5с | BA2 | - | | 9904 | 74.53% | 16 | 5.11% | | | 9920 | 71.11% |
| 5d | BA3 | - | - | 19 | 0.14% | | 0.00% | 2 | 0.79% | 21 | 0.15% |
| 5e | BA4 | | - | 102 | 0.76% | 0 | 0.00% | | | 102 | 0.73% |
| 5F | BA5 | - | - | 1132 | 8.49% | | 0.00% | | | 1132 | 8.11% |
| | (i) XBB | | | 221 | 1.65% | 295 | 94.24% | 158 | 99.20% | 765 | 5.48% |
| | Total | 4441 | | 14879 | | 428 | | 283 | | 20031 | |

^{*}Data received from SSU.









Programmatic Updates

Mental Health Counselling Data (held on 21.05.2023)

| No of patients counselled | Cumulative No of patients counselled |
|---------------------------|--------------------------------------|
| 0 | 2808460 |

| 1 | Karnataka has operationalised State Control Room & District Control Room for real time monitoring, address |
|----|---|
| | COWIN portal issues, AEFI queries and media scanning. |
| 02 | "Corona Watch" Mobile AP-P- can be downloaded from https://covid19.karnataka.gov.inln this app you can see |
| | the spots visited by Positive Patients up to 14 days Prior to testing Positive. Also, it shows the nearest First |
| | Respondent Hospitals and Helpline numbers. |
| 03 | During the COVID-19 lockdown period, for assisting public on fever, cold, cough & respiratory Problems |
| | a unique helpline Number 14410 called "Apthamitra" has been started by Government of Karnataka. 210 lines |
| | have been reserved for receiving calls of COVID-19. |
| 04 | To know the Result of the Covid test using SRF ID, please followthe link- |
| | https://www.covidwar.karnataka.gov.in/service1 |

Appeal to Public: Any individual who has been in personal contact with COVID-19 infected person must remain in Home Isolation irrespective of having any symptoms or not. Also, should self-notify if symptomatic to nearest Government Hospital or free call "Aptamitra" Helpline 14410. Follow COVID appropriate behavior such as maintain personal hygiene, wear mask covering both nose and mouth, use tissue paper/handkerchief while coughing or sneezing, frequently wash hands with soap and water or use hand sanitizer, maintain social distance and avoid attending mass social gatherings etc.,

All the Guidelines and Advisories are available at State Health and Family Welfare Department Website:

https://karunadu.karnataka.gov.in/hfw/kannada/Pages/covid-19.aspx

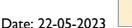
Govt. of Karnataka Official COVID-19 Information Website:

http://covid19.karnataka.gov.in

Date: 22-05-2023

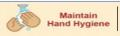
COVID-19 Vaccination Program Information:

District wise COVID-19 vaccination coverage Cumulative till 22.05.2023, 3:30 PM (Source: District wise coverage in CoWIN Portal) ment Health Care Worker Achievement Front Line Worker District Achievement of 45+ years Total Achievement of 18+ years of 60+ years Total Doses SI No 1st Dose 2nd Dose 1st Dose 2nd Dose 1st Dose 2nd Dose 1st Dose 2nd Doge 1st Dose 2nd Dose 1st Dose 2nd Dose 1st Dose 2nd Dose ecaution Dose **BBMP**) Belagavi Mysore Bellary Tumkur Kalaburgi Viiavapura Dakshina Kannada Dharwad Hassan Bagalkot Mandya Raichur Bangalore Urban Chitradurga Shimoga Bidar Davanagere Kolar Haveri Koppal Uttar Kannada Udupi Chikkaballapur Yadgir Bangalore Rura Ramanagara Chikamagalu Gadag Chamarajanaga Kodagu Total 2325342 2150894












| | Districtwise Abstract of COVID-19 | | | | | | | | |
|-----------|-----------------------------------|----------------------|--------------------|-----------------------|---------------------|--------------------------|--|--------------------------|--------------------------------|
| SI. No | District Name | Today's Positives | Total Positives | Today's Discharges | Total Discharges | Total Active Cases | Today's Reported Covid Deaths | Total Covid Deaths | Death due to Non-Covid reasons |
| 1 | Bagalakote | 0 | 41320 | 2 | 40951 | 0 | 0 | 369 | 0 |
| 2 | Ballari | 0 | 117803 | 0 | 116002 | 6 | 0 | 1793 | 2 |
| 3 | Belagavi | 0 | 101944 | 0 | 100935 | 1 | 0 | 1006 | 2 |
| 4 | Bengaluru Rural | 0 | 80817 | 7 | 79894 | 9 | 0 | 914 | 0 |
| 5 | Bengaluru urban | 20 | 1886612 | 55 | 1869531 | 81 | 0 | 16999 | 1 |
| 6 | Bidar | 0 | 30117 | 0 | 29693 | 0 | 0 | 420 | 4 |
| 7 | Chamarajanagara | 0 | 44473 | 0 | 43934 | 0 | 0 | 528 | 11 |
| 8 | Chikkaballapura | 0 | 56262 | 0 | 55798 | 1 | 0 | 462 | 1 |
| 9 | Chikkamagaluru | 0 | 58293 | 0 | 57885 | 1 | 0 | 407 | 0 |
| 10 | Chitradurga | 0 | 46716 | 0 | 46474 | 0 | 0 | 242 | 0 |
| 11 | Dakshina Kannada | 0 | 137321 | 1 | 135454 | 2 | 0 | 1855 | 10 |
| 12 | Davanagere | 0 | 58510 | 0 | 57880 | 1 | 0 | 629 | 0 |
| 13 | Dharwada | 0 | 86534 | 0 | 85112 | 1 | 0 | 1414 | 7 |
| 14 | Gadag | 0 | 30727 | 0 | 30388 | 0 | 0 | 339 | 0 |
| 15 | Hassana | 0 | 146019 | 1 | 144706 | 2 | 0 | 1309 | 2 |
| 16 | Haveri | 0 | 27304 | 0 | 26628 | 0 | 0 | 676 | 0 |
| 17 | Kalaburagi | 0 | 78018 | 1 | 77120 | 2 | 0 | 896 | 0 |
| 18 | Kodagu | 0 | 50931 | 0 | 50574 | 2 | 0 | 354 | 1 |
| 19 | Kolara | 0 | 64388 | 0 | 63720 | 1 | 0 | 667 | 0 |
| 20 | Koppala | 0 | 41621 | 0 | 41076 | 0 | 0 | 545 | 0 |
| 21 | Mandya | 1 | 102530 | 1 | 101816 | 2 | 0 | 712 | 0 |
| 22 | Mysuru | 0 | 234509 | 3 | 231921 | 12 | 0 | 2576 | 0 |
| 23 | Raichuru | 0 | 46487 | 1 | 46115 | 2 | 0 | 370 | 0 |
| 24 | Ramanagara | 0 | 31352 | 0 | 31003 | 0 | 0 | 349 | 0 |
| 25 | Shivamogga | 0 | 86206 | 19 | 85008 | 47 | 0 | 1150 | 1 |
| 26 | Tumakuru | 0 | 160988 | 0 | 159758 | 5 | 0 | 1225 | 0 |
| 27 | Udupi | 0 | 96511 | 1 | 95958 | 3 | 0 | 550 | 0 |
| 28 | Uttara Kannada | 0 | 72319 | 2 | 71492 | 7 | 0 | 820 | 0 |
| 26 | Vijayanagar | 0 | 149 | 0 | 148 | 1 | 0 | 0 | 0 |
| 30 | Vijayapura | 0 | 41285 | 0 | 40760 | 2 | 0 | 523 | 0 |
| 31 | Yadagiri | 0 | 30028 | 0 | 29817 | 0 | 0 | 211 | 0 |
| 32 | Others* | 0 | 36 | 0 | 33 | 0 | 0 | 3 | 0 |
| | Total | 21 | 4088130 | 94 | 4047584 | 191 | 0 | 40313 | 42 |

Date: 22-05-2023









Annexure - I

| | Today's Discharges | | | | | | | |
|-------|--------------------|-------|---|--|--|--|--|--|
| Sl.No | District Name | Total | Patient Number* | | | | | |
| 1 | Bagalakote | 2 | 4144612 4144613 | | | | | |
| 2 | Ballari | 0 | 0 | | | | | |
| 3 | Belagavi | 0 | 0 | | | | | |
| 4 | Bengaluru Rural | 7 | 4144688 4144689 4144690 4144691 4144695 4144698 4144648 | | | | | |
| 5 | Bengaluru Urban | 55 | 4144569 4144570 4144571 4144574 4144576 4144579 4144580 4144582 4144586 4144587 4144589 4144592 4144594 4144595 4144596 4144597 4144598 4144601 4144602 4144604 4144605 4144606 4144607 4144609 4144614 4144619 4144620 4144621 4144624 4144625 4144633 4144634 4144635 4144636 4144637 4144638 4144639 4144641 4144642 4144643 4144668 4144692 4144649 4144650 4144651 4144652 4144653 4144663 4144666 4144669 4144693 4144696 4144697 4144700 4144717 | | | | | |
| 6 | Bidar | 0 | 0 | | | | | |
| 7 | Chamarajanagara | 0 | 0 | | | | | |
| 8 | Chikkaballapura | 0 | 0 | | | | | |
| 9 | Chikkamagaluru | 0 | 0 | | | | | |
| 10 | Chitradurga | 0 | 0 | | | | | |
| 11 | DakshinaKannada | 1 | 4144611 | | | | | |
| 12 | Davanagere | 0 | 0 | | | | | |
| 13 | Dharwada | 0 | 0 | | | | | |
| 14 | Gadag | 0 | 0 | | | | | |
| 15 | Hassana | 1 | 4144610 | | | | | |
| 16 | Haveri | 0 | 0 | | | | | |
| 17 | Kalaburagi | 1 | 4144581 | | | | | |
| 18 | Kodagu | 0 | 0 | | | | | |
| 19 | Kolara | 0 | 0 | | | | | |
| 20 | Koppala | 0 | 0 | | | | | |
| 21 | Mandya | 1 | 4144711 | | | | | |
| 22 | Mysuru | 3 | 4144588 4144590 4144591 | | | | | |
| 23 | Raichuru | 1 | 4144680 | | | | | |
| 24 | Ramanagara | 0 | 0 | | | | | |
| 25 | Shivamogga | 19 | 4144608 4144615 4144618 4144622 4144623 4144626 4144628 4144630 4144645 4144659 4144660 4144664 4144672 4144673 4144675 4144678 4144679 4144682 4144684 | | | | | |
| 26 | Tumakuru | 0 | 0 | | | | | |
| 27 | Udupi | 1 | 4144683 | | | | | |
| 28 | Uttara Kannada | 2 | 4144661 4144759 | | | | | |
| 29 | Vijayanagar | 0 | 0 | | | | | |
| 30 | Vijayapura | 0 | 0 | | | | | |
| 31 | Yadagiri | 0 | 0 | | | | | |
| | Total | 94 | | | | | | |

^{*} Patient numbers are State P Code

Annexure - 2

No COVID-19 Death reported today.



